

# **Pressure regulators »FUTURA«**



Pressure regulator with continuous pressure supply Size 1		
FU 72XX	FU 73XX	
G 1/4	G 3/8	
0.1 to 1.0 bar 0.1 to 2.0 bar 0.2 to 4.0 bar 0.5 to 8.0 bar 0.5 to 10.0 bar 0.5 to 16.0 bar		

## **Description**

#### Pressure regulator in the »FUTURA« series.

Pressure regulating valves guarantee a constant supply with the required working pressure. The version with a **continuous** pressure supply allows regulator manifolds to be designed for applications requiring different supply pressures. The regulated pressure is drawn off on the rear of the device.

## **Characteristics**

Туре	FU 72XX	FU 73XX		
Port (thread)	G 1/4	G 3/8		
Type of construction	- Diaphragm pressure regu	- Diaphragm pressure regulator with self-relieving design		
Medium	Compressed ai	Compressed air, neutral gases		
Mounting position	A	Any		
Temperature Medium / ambient	Max. 50 °C			
Input pressure Pin	Max. 16 bar			
Control range (output pressure)	0.1 to 1.0 bar 0.1 to 2.0 bar 0.2 to 4.0 bar 0.5 to 8.0 bar 0.5 to 10.0 bar 0.5 to 16.0 bar			
Weight	0.270 without pressure gauge	0.270 without pressure gauge / 0.340 with pressure gauge		
Mounting type	Bracket, wa	Bracket, wall mounting		

## **Materials**

Part	Material:
Spring bonnet / adjusting knob	POM
Head piece	PA66 GF60
Diaphragm	Brass-NBR-PA6
Valve cone	Brass-NBR
O-ring 32x2.5	NBR
Cover (bottom screw)	POM
Thread base plate	Die-cast zinc

#### **Ordering information**

- The pressure regulators are delivered in single packs.
- Pressure gauge incl. in scope of supply.

# **Pressure regulators »FUTURA«**



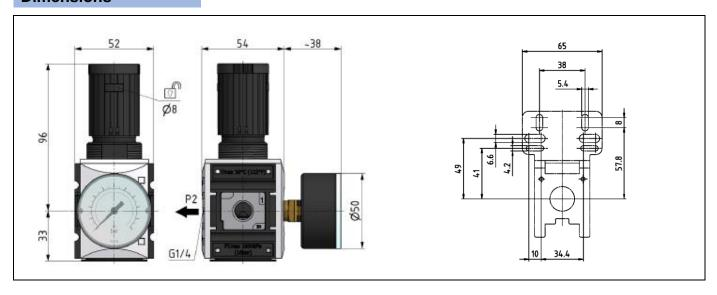
## **Accessories / Spare parts**

Designation	Art. No.
Mounting bracket, incl. screws	H 850
Joiner set with wall bracket	WK 100
Joiner set	KP 100
Panel nut	FU 11-55
Key lock	SS 32

#### **Accessories / Spare parts**

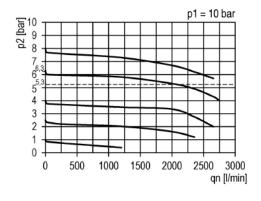
Designation	Art. No.
Set of seals	22.7010.4
Mounting bracket with control panel nut	H 851
Wall bracket with connection thread G 1/4	WK 101-14
Wall bracket with connection thread G 3/8	WK 101-38

## **Dimensions**

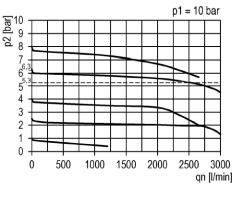


### Flow rates

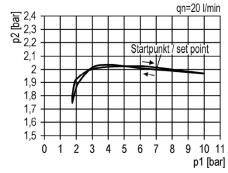
#### Flow characteristic - G 1/4



#### Flow characteristic - G 3/8



### Hysteresis



## **Typical applications**

